

# SETOUCHI ROAMING

A small inn floating in the Seto Inland Sea—guntû is a luxury journey through Japan unlike any other.

Guntû roams across Setouchi, as people call the archipelago of small islands in western Japan woven together by the calm waters of the Seto Inland Sea. Setouchi is a beautiful and mysterious world unto itself, with more than 700 islands floating in a seascape of 23,000 square kilometers and 7,000 kilometers of shoreline.

Since ancient times, these waters have bustled with boats connecting western Japan to Osaka and Tokyo to the east, as well as foreign trading vessels. Its shores have been dotted with the hideouts of legendary Japa-

nese pirates, and the footprints of Korean delegations and foreign missionaries.

Guntû was conceived as an "inn" where travelers can pass time upon the sea while enjoying the nature and culture of Setouchi.

Relax as this space resembling a Japanese *ryokan* blends into the gentle scenery of Setouchi.




#### ACCOMMODATIONS


Guntû accommodates guests in 19 cabins with four suite styles. All 19 wood-paneled cabins are designed by architect Yasushi Horibe, known for his Japanese-style homes, and feature terraces placed close to the surface of the sea. As the floating hotel blends into the Setouchi seascape, the experience of being aboard is like staying at a friend's elegant guest house.

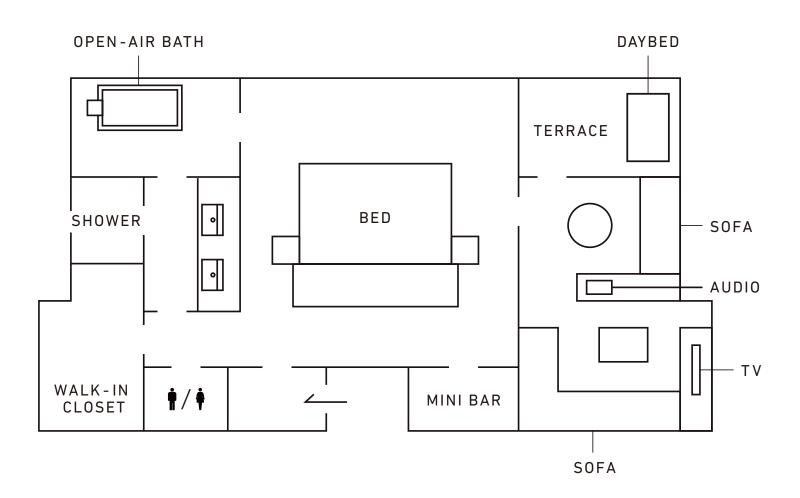
The refreshing wooden interiors form a comfortable cocoon from which to enjoy the rustic view of Setouchi. High-quality items such as soft Imabari towels and sheets have been included for your comfort.











THE GUNTÛ SUITE (Approximately 90 m² / 969 ft²)

Simmons Beds (Hollywood Twin)

Sofa / Writing Desk

Terrace with Daybed

Open-Air Cypress Bath

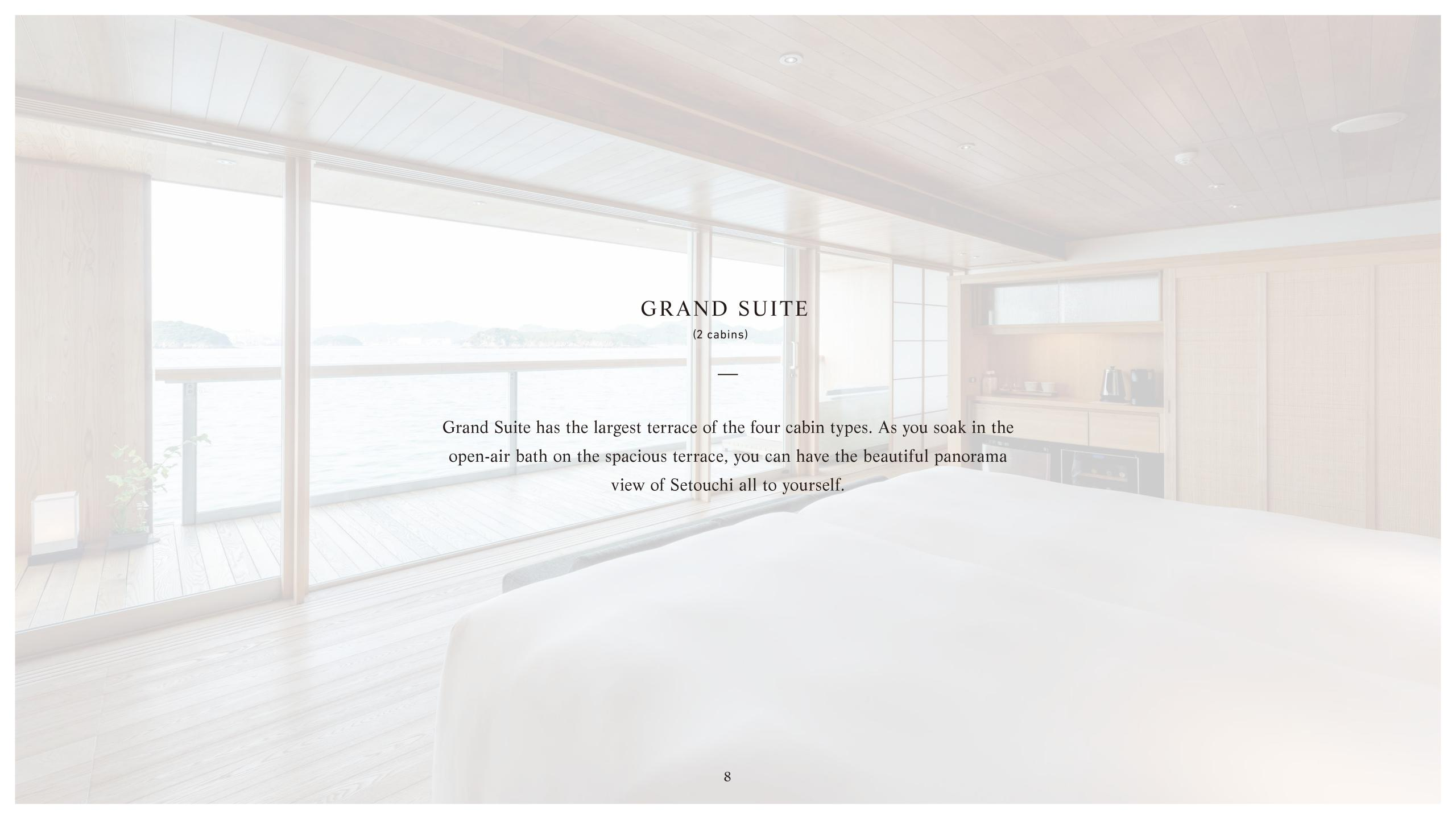
Minibar / Wine Cellar
iPad


Bang & Olufsen Bluetooth Speaker

Audio Tekne Sound System

Television

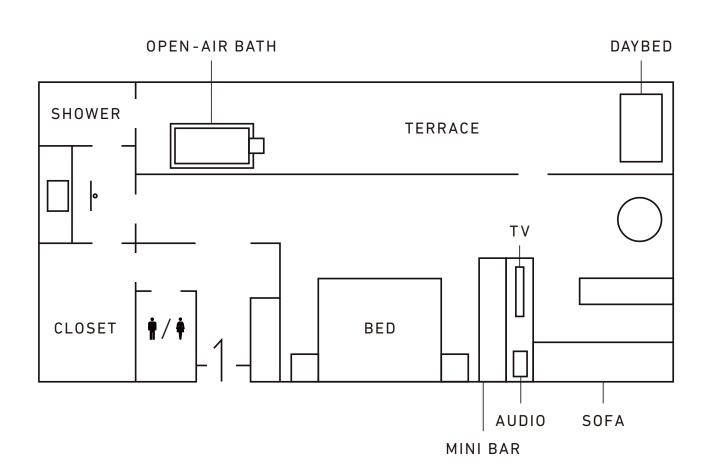
Complimentary Wi-Fi











GRAND SUITE (Approximately 80 m² / 862 ft²)

Simmons Beds (Hollywood Twin)

Sofa / Writing Desk

Terrace with Daybed

Open-Air Cypress Bath

Minibar / Wine Cellar

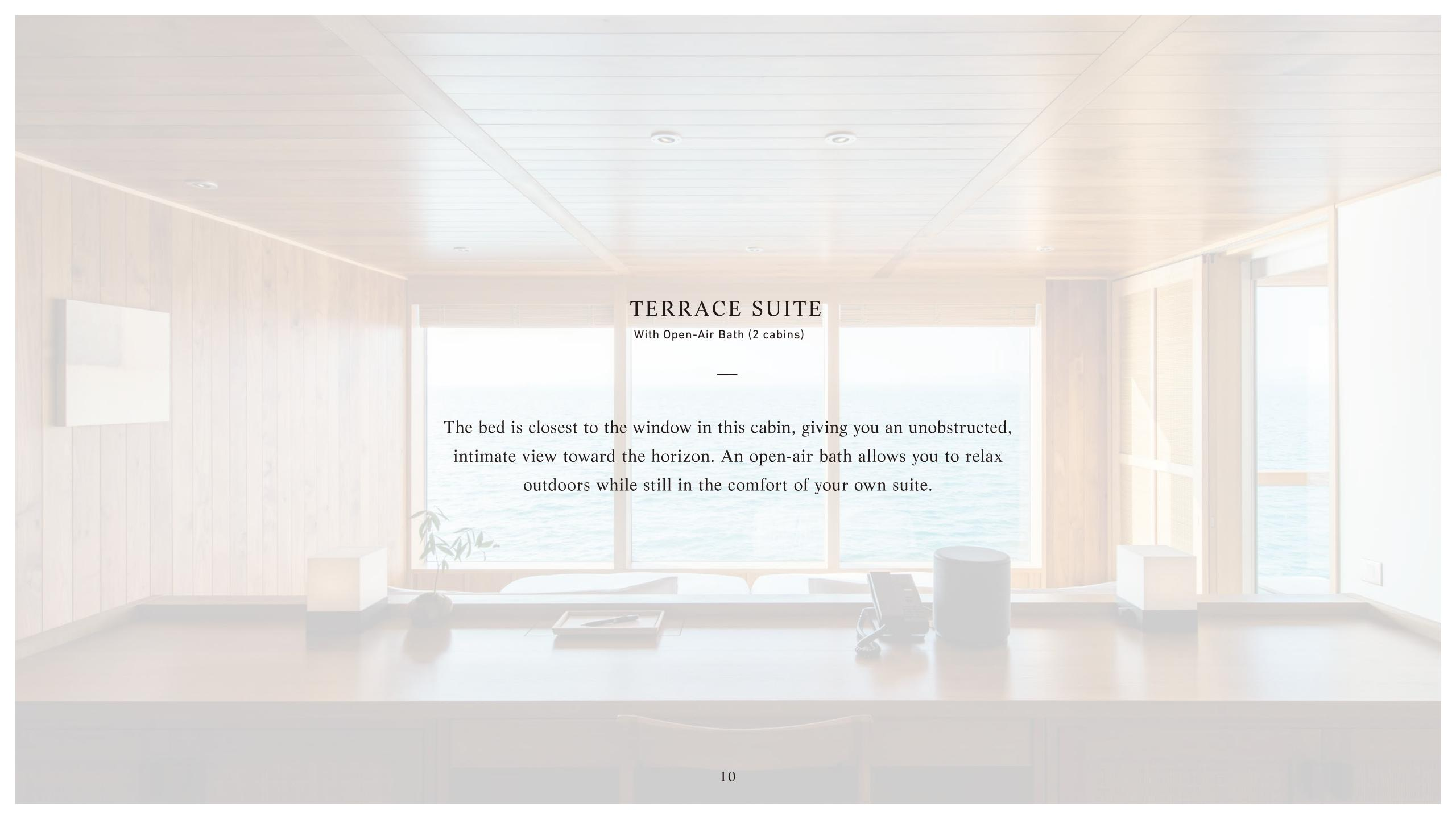
iPad


Bang & Olufsen Bluetooth Speaker


Audio Tekne Sound System

Television

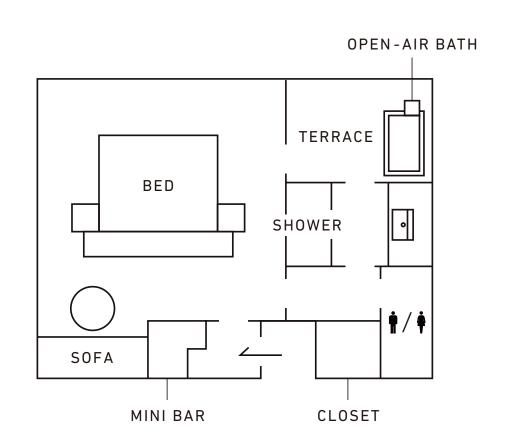
Complimentary Wi-Fi











TERRACE SUITE WITH OPEN-AIR BATH (Approximately 50 m² / 538 ft²)

Simmons Beds (Hollywood Twin)

Sofa / Writing Desk

Terrace

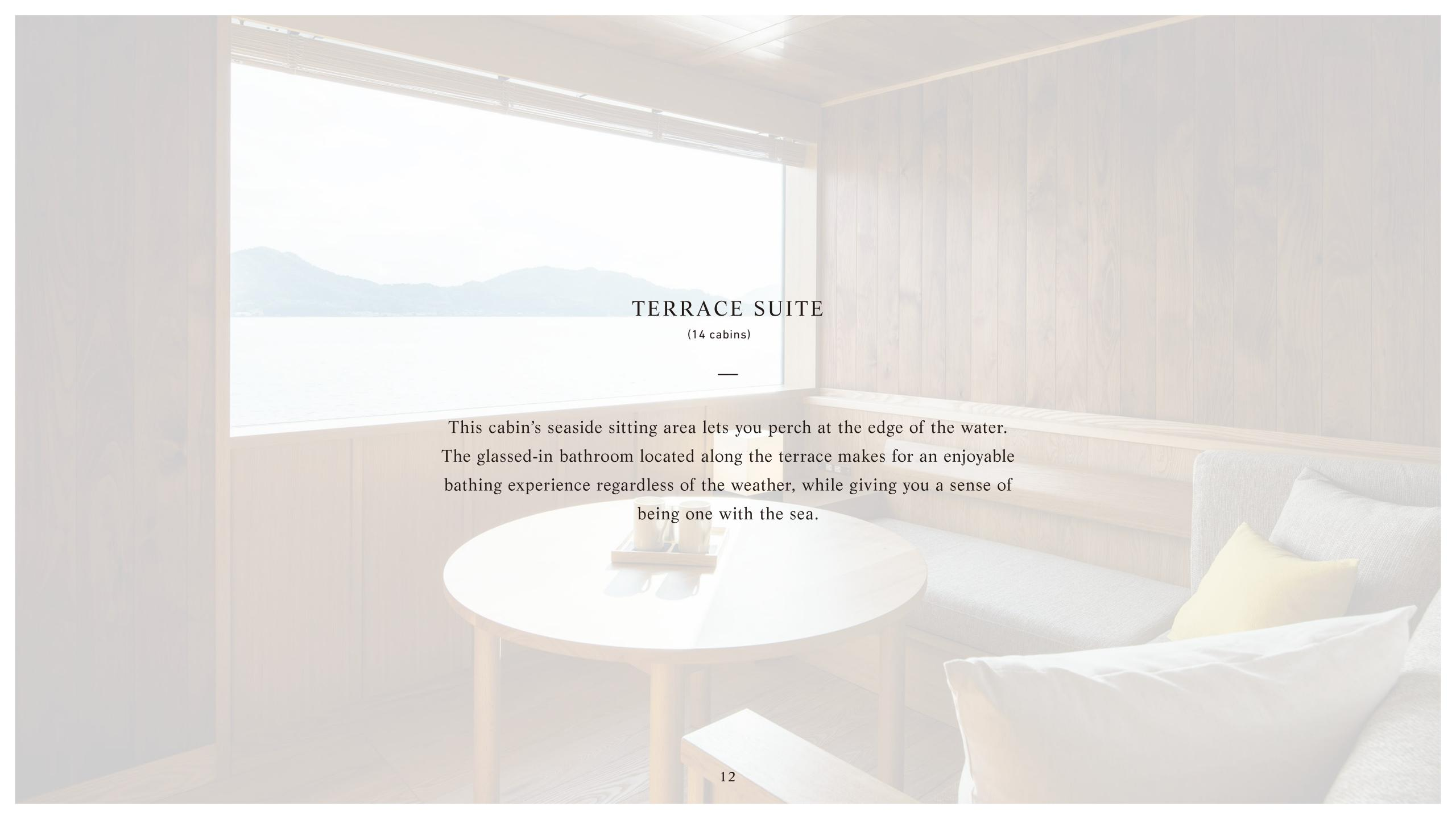
Open-Air Cypress Bath

Minibar / Wine Cellar

iPad

Bang & Olufsen Bluetooth Speaker

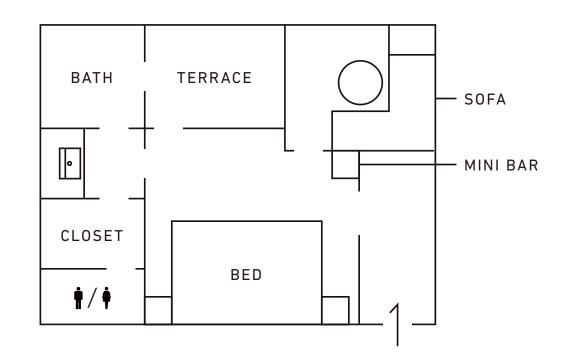
Complimentary Wi-Fi











TERRACE SUITE (Approximately 50 m<sup>2</sup> / 538 ft<sup>2</sup>)

Simmons Beds (Hollywood Twin)

Sofa / Writing Desk

Terrace

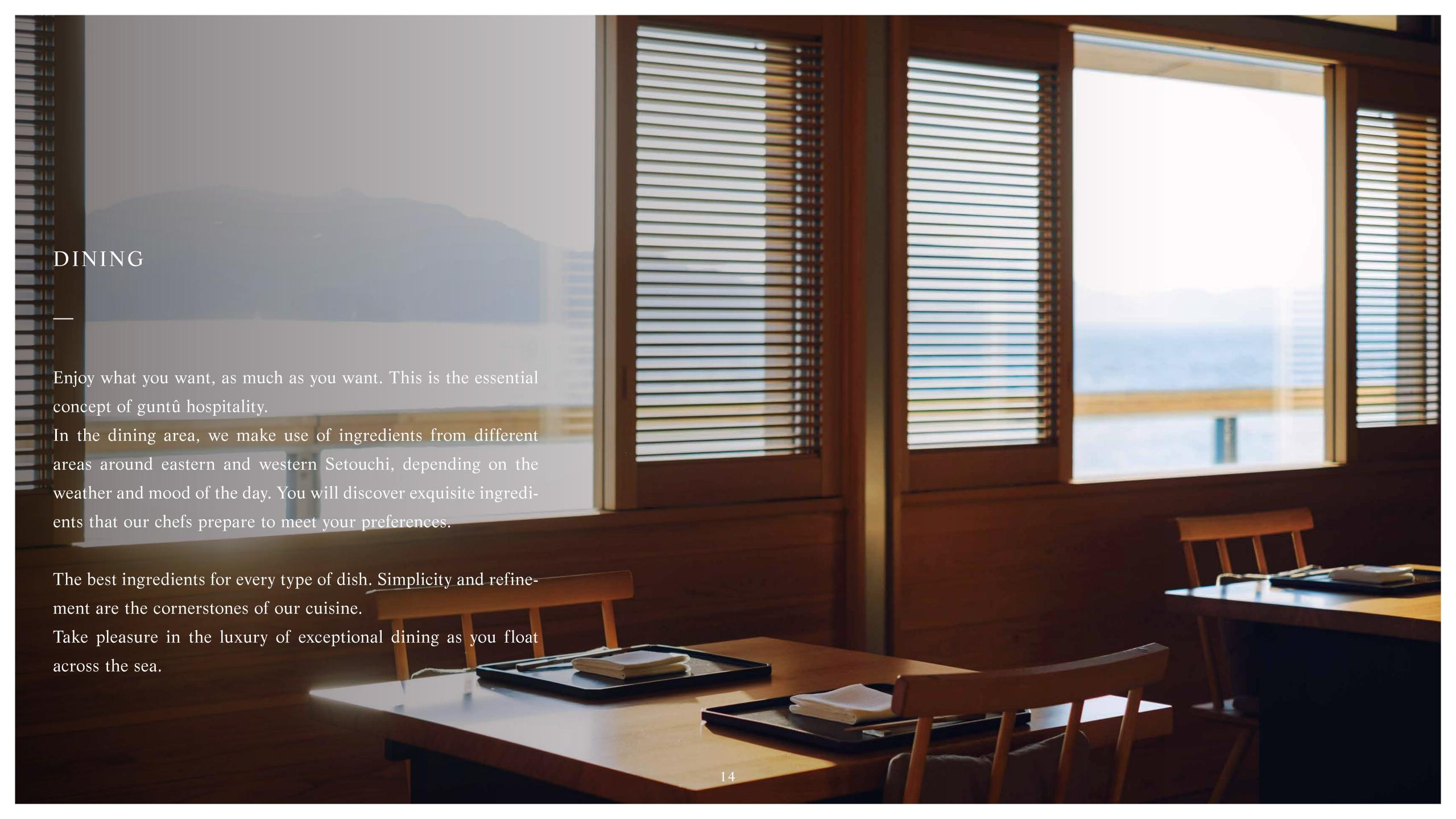
Bath

Minibar / Wine Cellar

iPad

Bang & Olufsen Bluetooth Speaker

Complimentary Wi-Fi







## JAPANESE CUISINE

Dining Room

Our Japanese cuisine inherits the teachings of Kenzo Sato of Shigeyoshi, an acclaimed restaurant in Tokyo. Select your favorite ingredients from a selection of fresh fish and meat from the Setouchi region, and it will be cooked as you wish — anything from *sashimi* to broiled fish. The head chef will present his special of the day for your selection.









## SUSHI

Sushi Bar

Supervised by Nobuo Sakamoto, the cozy six-seat sushi bar features a view of the ever-changing scenery outside.

Delight in the delicate yet profound flavor of the local fish served with citrus, and savor subtle differences resulting from the location and season of the catch.









## JAPANESE STYLE WESTERN CUISINE

Dining Room

Guntû's Western cuisine is based on the nostalgic Japanese style of Western dishes known as *yoshoku*, prepared simply but with great care. Enjoy guntû's original dishes such as seafood croquettes and stew made from Setouchi ingredients. You may order small portions from this menu along with Japanese cuisine.









## COFFEE & DRINKS


Café& Bar / Lounge

At the Café & Bar, you can enjoy original cocktails inspired by the essence of various islands as you soak in the scenery ahead on the open deck under guntû's unique gabled roof. At the lounge located in the stern, you can spend quiet time reading books from the library while enjoying a drink of your choice.









## JAPANESE STYLE VERANDA

The Engawa

The Engawa is a traditional Japanese style of veranda found in temples and houses. From olden times, Japanese people have cherished moments on the Engawa, lost in thought while sipping tea and gazing at rock gardens. Dressed in *yukata* with your favorite snacks and sake by your side, you can savor the slow flow of time in Japan.











### EXPERIENCE OF TEA CEREMONY AT THE LOUNGE

Lounge


The tea master serves you *matcha* green tea and Japanese sweets at a table with chairs. The sweets are supervised by Joichiro Kita from Nara's Kashiya, and use ingredients carefully grown from scratch. These sweets are prepared in front of you in the traditional manner, an unusual style of presentation in this day and age.

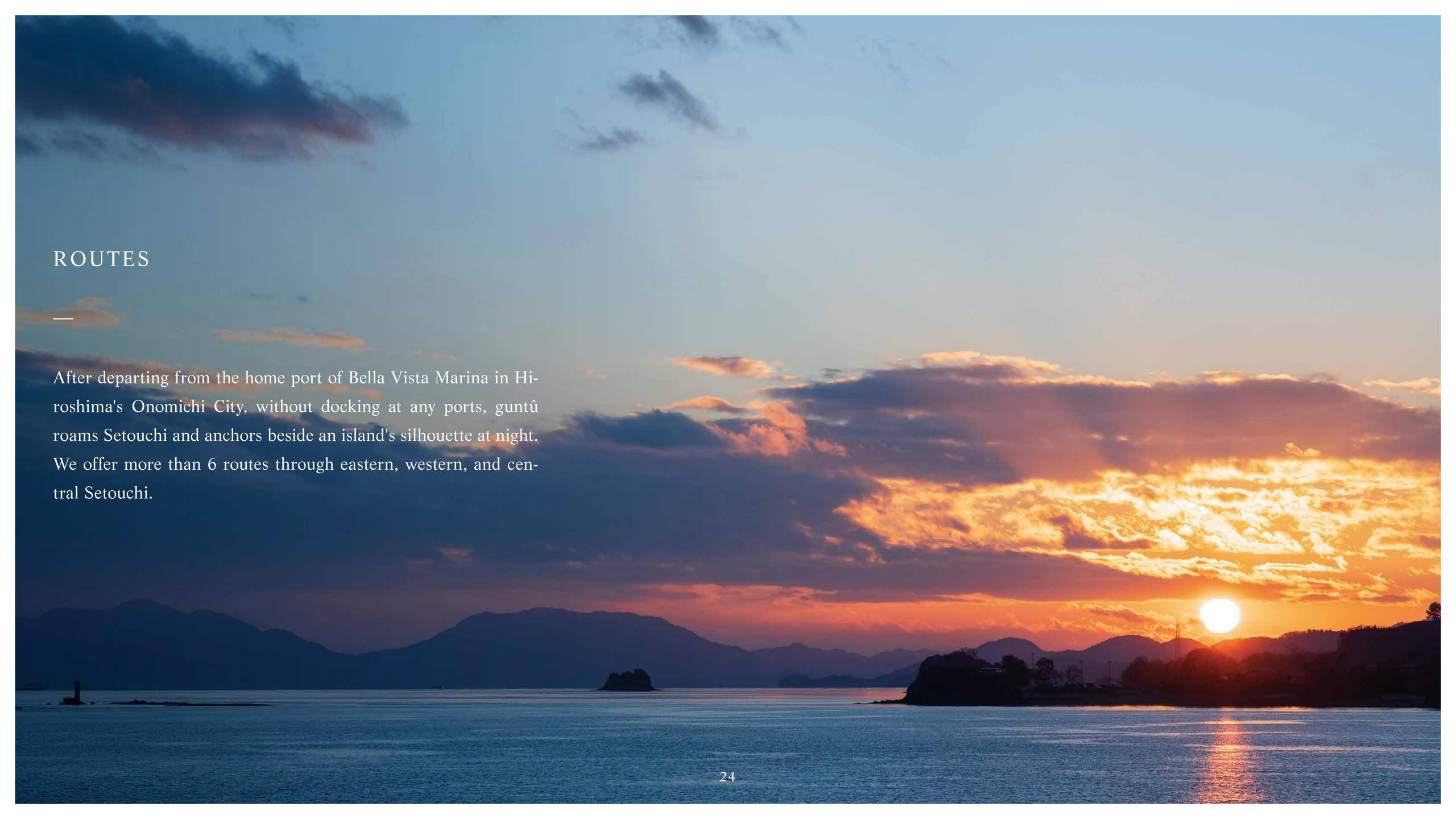












Stretching from the islands of the Shimanami Kaido and Tobishima Kaido westward to the Kutsuna Islands and Kaminoseki, these routes travel through waters rich with the romance of history, home to Miyajima's Itsukushima Shrine and Omishima's Oyamazumi Shrine. The routes navigate between islands separated by narrow "Seto" straits, letting you glimpse the scenery of everyday life in Setouchi up close.

These routes cruise through the waterways of the Shimanami Kaido, a chain of six islands linked by seven bridges, and the Tobishima Kaido, a series of seven islands linked on the west end to Kure. The central routes have features of both the eastern and western routes, condensing the delicate and bold, still and dynamic allure of Setouchi.


Passing through the Kasaoka Islands and traveling beneath the Great Seto Bridge, these routes explore a region of islands rich with distinctive industrial culture, from the art islands of Inujima and Teshima to Shodoshima. The waters of the eastern Inland Sea are more open than the west, offering impressive views of dynamic structures like the Great Seto Bridge and wide vistas of islands and towns in the distance.
















### BASIC SPECIFICATIONS

Gross Tonnage : 3,013 tons

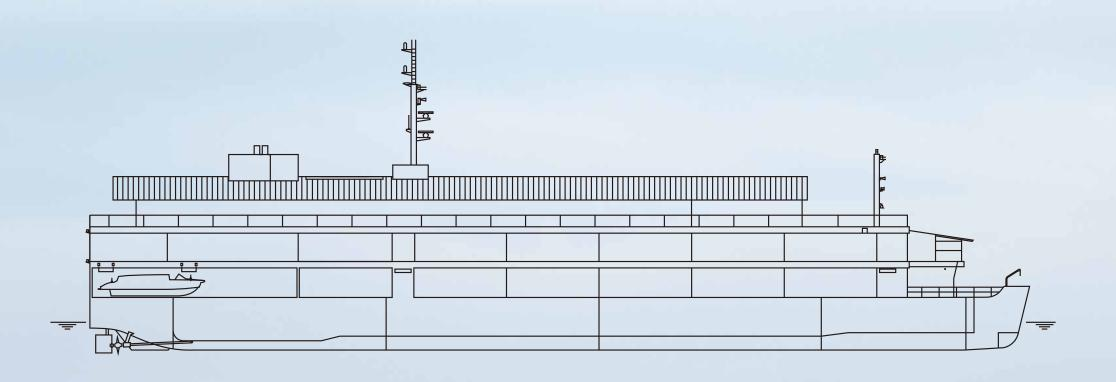
Length : 81.2 meters

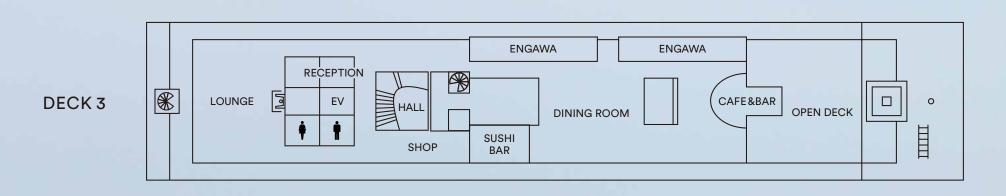
Width : 13.75 meters

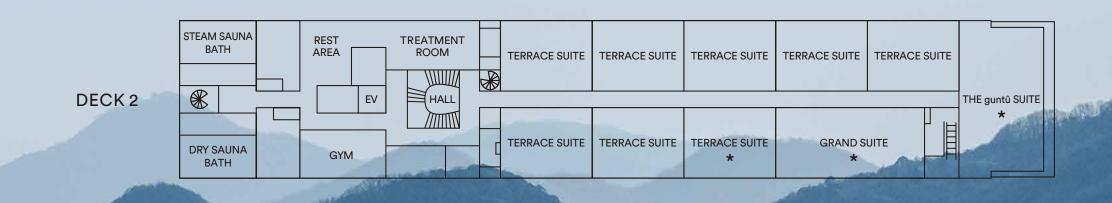
Main Engine : 2 water cooled three-phase induction motors

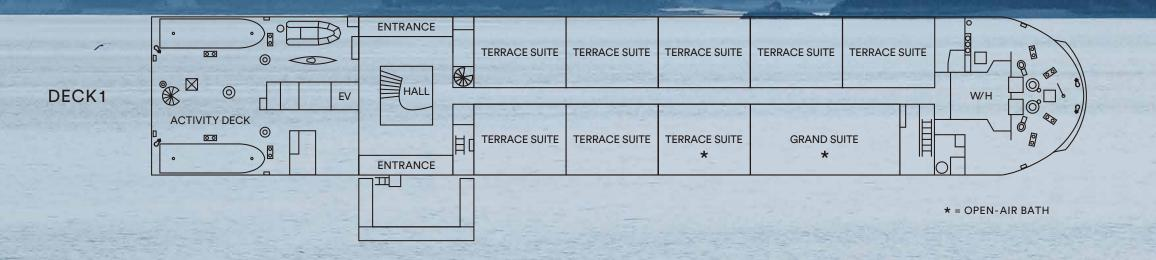
Cruising Speed : 10 knots

Passenger Capacity: 38 (Guest Number)









#### LOCATION

INQUIRY

Bella Vista Marina

1364-6 Urasaki-cho, Onomichi, Hiroshima

Tel: +81-3-6823-6055

Email: info-en@guntu.jp

# MAP OF JAPAN KANAZAWA FUKUYAMA ONOMICHI MATSUYAMA HIROSHIMA TOKYO JR SHIN-OSAKA STATION NARITA INTERNATIONAL JR NAGOYA HANEDA INTERNATIONAL KYOTO OSAKA KANSAI INTERNATIONAL HIROSHIMA AIRPORT

#### ACCESS

By Shinkansen (Bullet Train)

TOKYO – FUKUYAMA / 3.5 hours

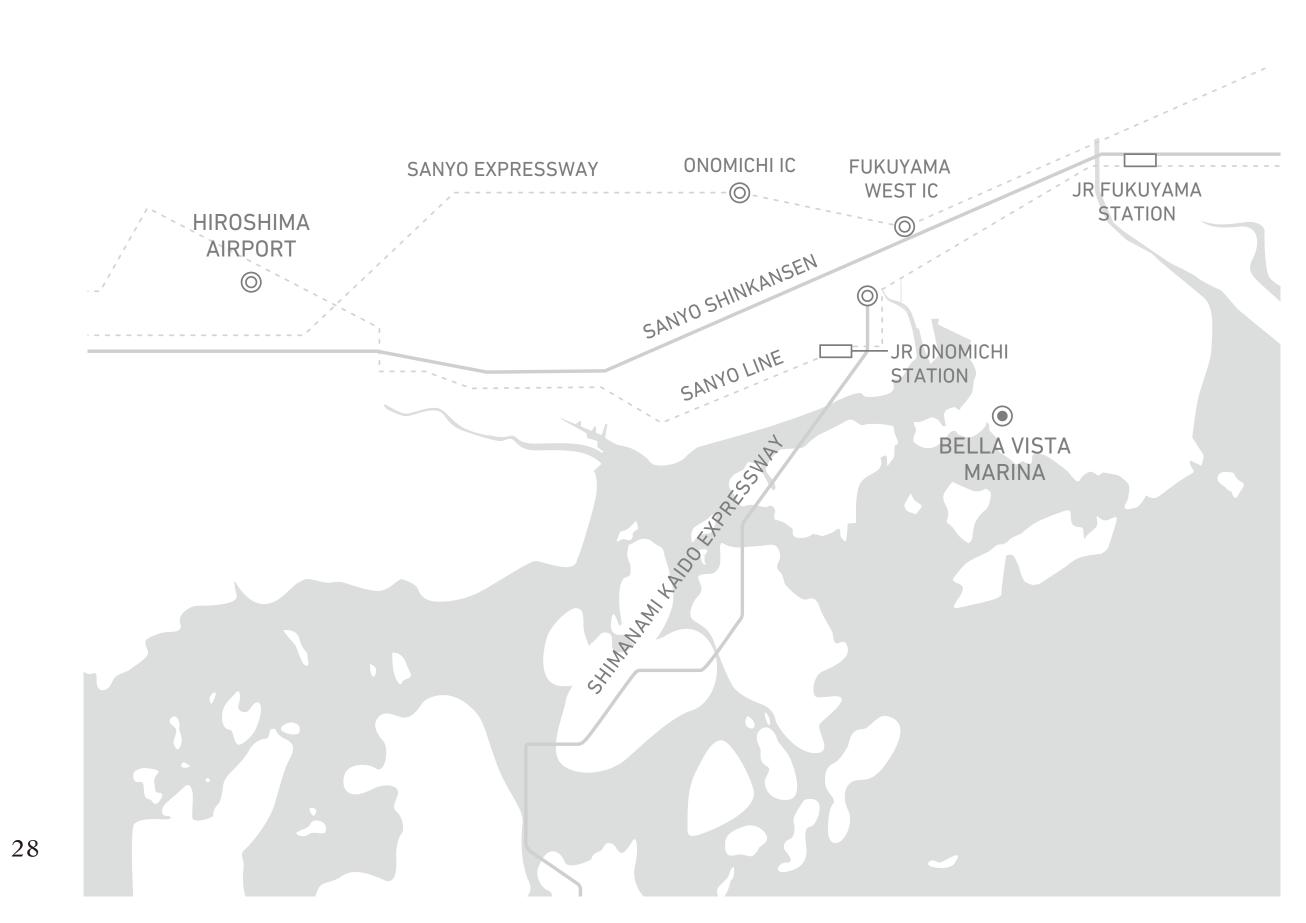
SHIN OSAKA – FUKUYAMA / 1 hour

From Fukuyama Station by car approx. 40 minutes

By Air

HANEDA AIRPORT – HIROSHIMA / 1.5 hours

From Hiroshima Airport by car approx. 1 hour







guntu.jp

